Community Services Niagara Poverty Reduction Strategy

Public Health and Social Services Committee March 7, 2023

Lori Watson Director, Social Assistance and Employment Opportunities

Marc Todd Manager, Social Assistance and Employment Opportunities



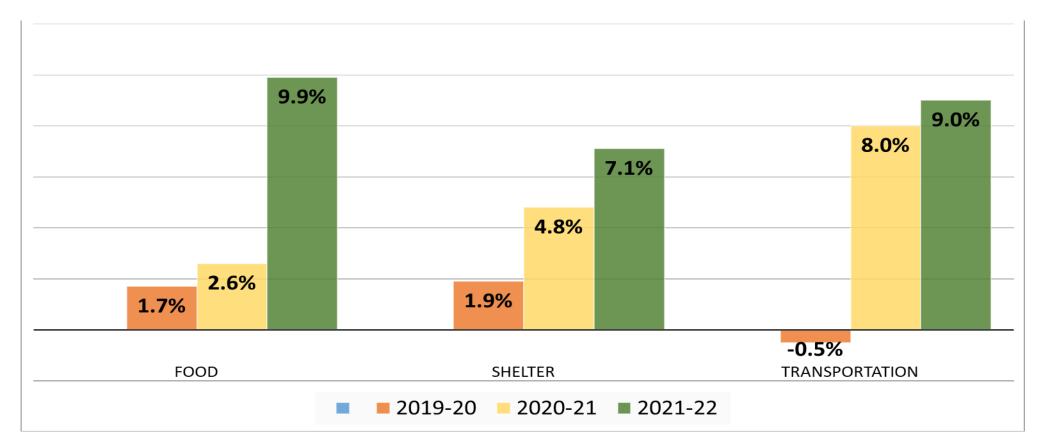
Poverty in Niagara

14.5 % of the population are living below the poverty line in Niagara (14.4% for Ontario)

| Annual | Poverty Line |
|-------------------|--------------|
| Single | \$22,170 |
| Single 1 child | \$31,353 |
| Couple 2 children | \$44,340 |



Rate of Inflation 2019-2022



Source: Annual inflation rates of basic necessities, Aug 2018-Aug 2022, compared to annual increases in provincial social assistance rates, 2018-2022, Statistics Canada Consumer Price Index and Ontario Ministry of Children, Community and Social Services



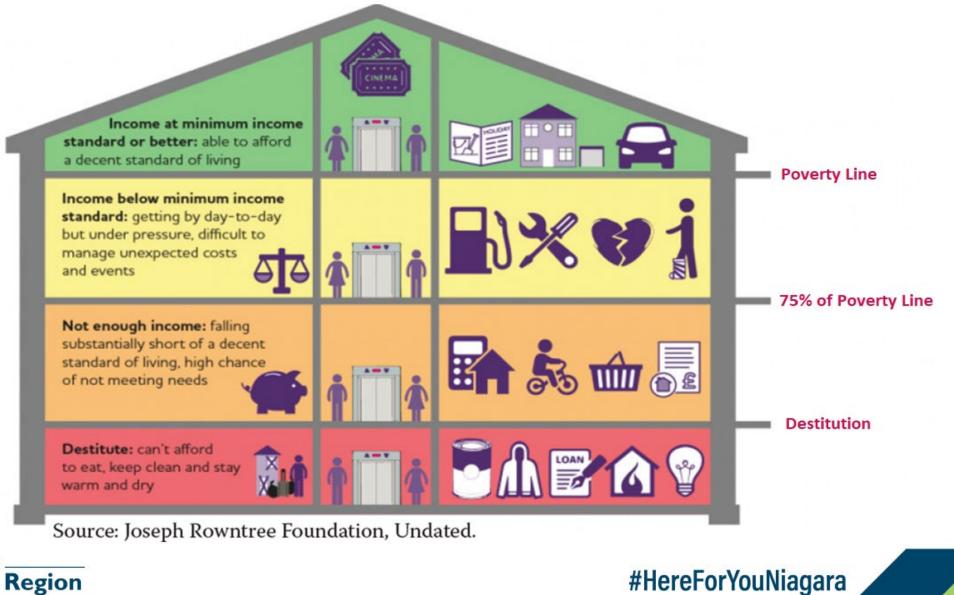
Social Assistance Rates

Monthly

| | Poverty Line | Ontario Works | Ontario Disability Support Program | Shortfall OW | Shortfall ODSP |
|-------------------|--------------|---------------|---------------------------------------|-----------------|-------------------|
| Single | \$1,848 | \$733 | \$1,228 | -\$1,115 | -\$620 |
| Single 1 child | \$2,613 | \$1,002 | \$1,670 | -\$1,611 | -\$943 |
| Couple 2 children | \$3,695 | \$1,250 | \$1,982 | -\$2,445 | -\$1,713 |



Income Standards



Niagara - // / Region

Niagara Poverty Reduction Strategy

A Call To Action

- Identification of priorities for Niagara
- Research and alignment with best practices
- Review of current investments and efforts
- Understanding the impact
- Recommendation for future investments & measurement



What We've Heard

Community

Consultations

- Survey

- Focus Groups

Survey feedback - 900 responses 43 Focus Groups - over 600 people

"When a crisis hits, everything is gone in a minute. And it's devastating to lose everything."

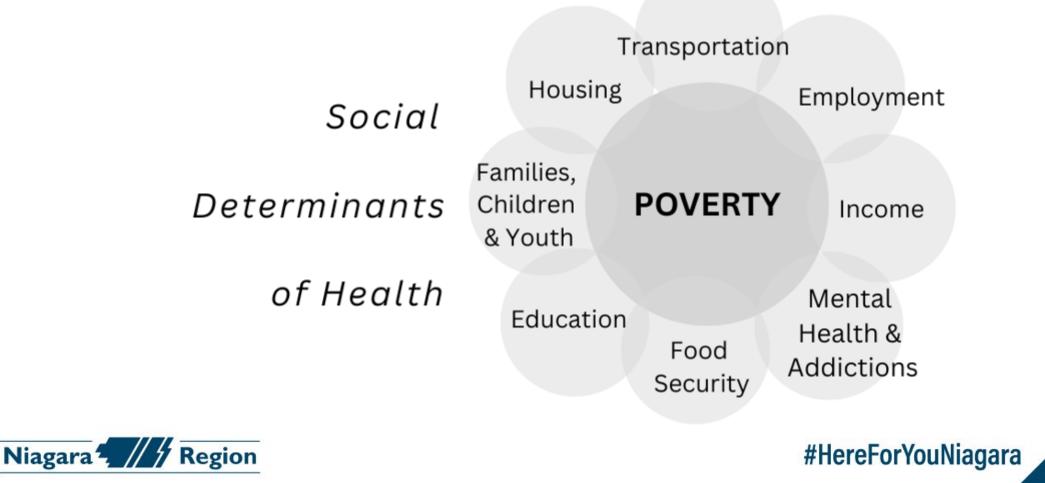
Niagara // / Region

"I used to live a good life and now I don't feel like a human. . When you're down, everyone wants to kick you. I now know what that saying means. It's a never-ending

"I'm a senior in a modest home alone, and have to choose between food and utilities and walking or driving my car. I'm just trying to keep my head above inflation"

> There have been many collaborative efforts and initiatives and I think that is essential to designing for a better system overall. This type of community engagement is an essential

Levers for Change Social Determinants of Health



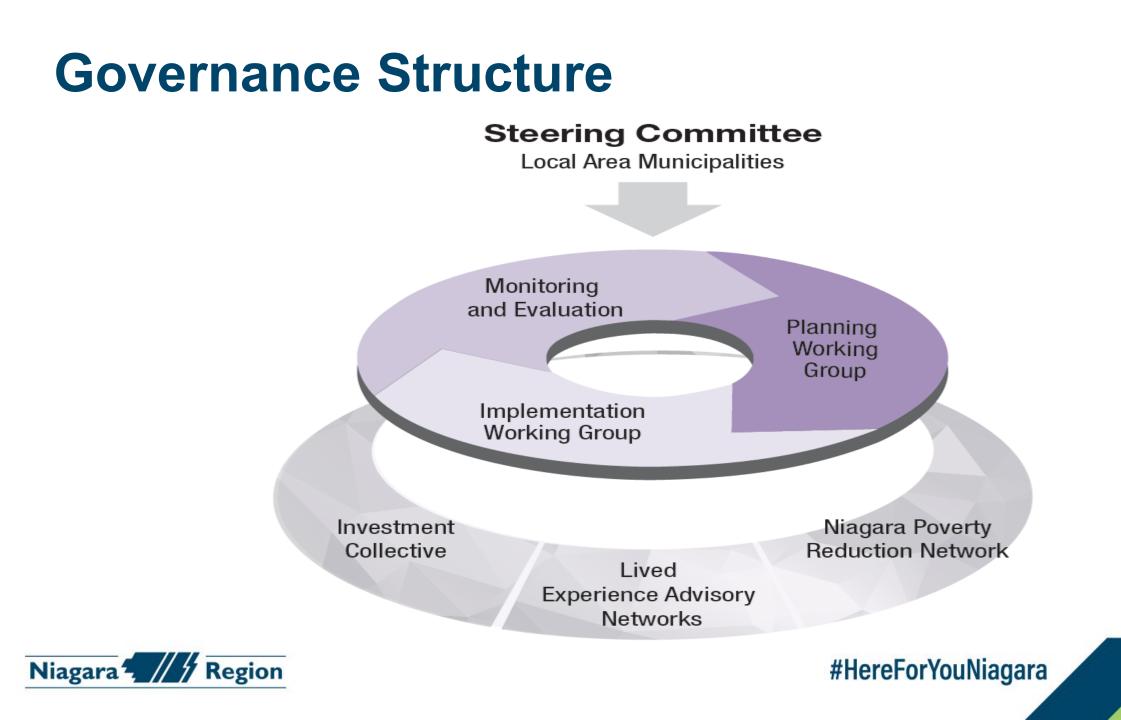
Steering Committee

Key Roles

- Champion & Advance
- Network & Engage
- Guide, Monitor, and Recommend

| Membership by Sector | |
|---|----------------|
| Lived Experience | Indigenous |
| CAO Local Area Municipality | Transportation |
| Housing | Employment |
| Health | Immigration |
| Advocates | Academia |
| Public Health Social Services Committee | |





Measures of Success

- Improved alignment of Regional efforts and investments
- Improved policies and practices that support efforts that work
- Improved programs and services to support effectiveness and accountability

#HereForYouNiagara

Increased poverty reduction efforts



Questions?

